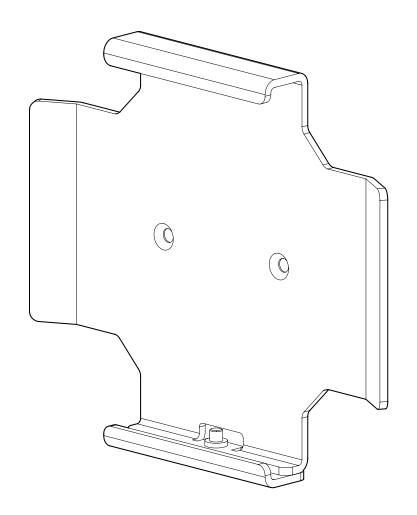
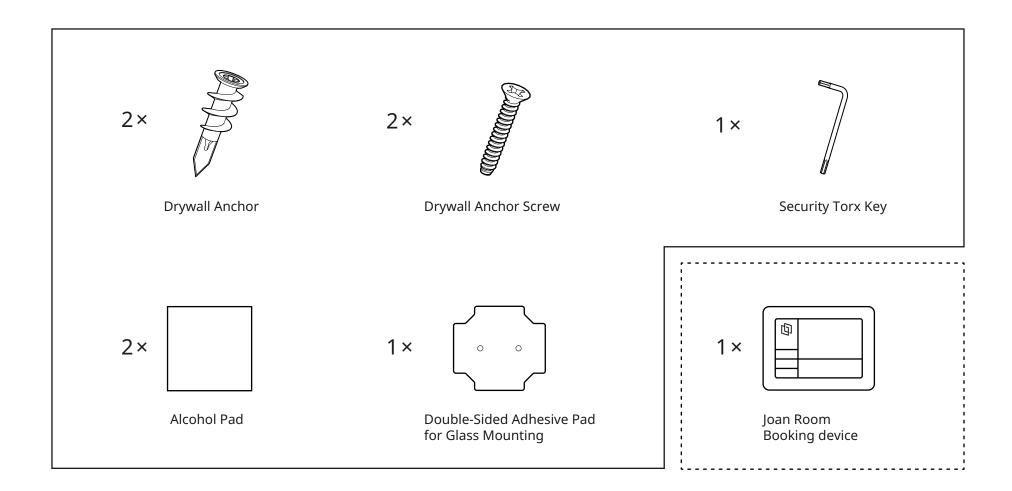


Secure Mount

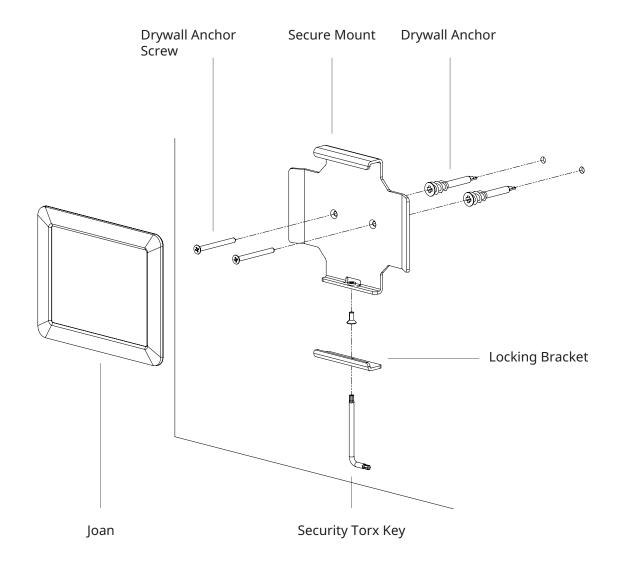
The safest option for Joan 6 devices.





Mounting to drywall

- Install Drywall Anchors into the wall.
- Fasten Secure Mount to the wall.
- Loosen Locking Bracket.
- 4 Insert Joan topmost side first.
- Tighten Locking Bracket.



Mounting to glass

- 1 Clean the glass surface with Alcohol Pads.
- 2 Adhere the Double-Sided Adhesive Pad on the glass.
- 3 Clean the Secure Mount with Alcohol Pad.
- 4 Adhere the Secure Mount to the Adhesive Pad.
- **5** Wait one hour.
- **6** Loosen the Locking Bracket.
- 7 Insert Joan topmost side first.
- **8** Tighten the Locking Bracket.

